F FRESENIUS | Factsheet H1/23

COMPANY PROFILE

Fresenius is a global health care group providing products and services for dialysis, hospitals and outpatient medical care. In addition, Fresenius focuses on hospital operations. We also manage projects and provide services for hospitals and other health care facilities. More than 300,000 employees have dedicated themselves to the service of health.

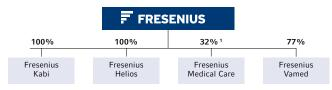
FRESENIUS GROUP IN FIGURES

| € in millions | H1/23 | H1/22 | Change | FY/22 |
|--|---------|---|---|---------|
| Revenue and Earnings | | | | |
| Revenue | 20,584 | 19,738 | 4% | 40,840 |
| EBIT ¹ | 1,864 | 2,003 | -7% | 4,004 |
| Net income 1,2 | 764 | 913 | -16% | 1,729 |
| Earnings per share in €1,2 | 1.36 | 1.63 | -17% | 3.08 |
| Balance sheet and cash flow | | | | |
| Total assets | 76,413 | | 0% | 76,415 |
| Non-current assets | 57,108 | • | -2% | 58,136 |
| Equity ³ | 31,430 | | -2% | 32,218 |
| Equity ratio ³ | 41.1% | *************************************** | ************ | 42.2% |
| Net debt/EBITDA 1,4 | 3.88x | *************************************** | ************* | 3.65x |
| Investments ⁵ | 844 | 1,210 | -30% | 3,465 |
| Operating cash flow | 1,361 | 1,118 | 22% | 4,198 |
| Operating cash flow in % of sales | 6.6% | 5.7 % | | 10.3 % |
| Profitability | | | | |
| EBIT margin ¹ | 9.1 % | 10.1 % | | 9.8 % |
| Return on equity after taxes (ROE) 1,2 | 7.9% | 9.0 % | | 8.5 % |
| Return on operating assets (ROOA) 1 | 5.3% | | • | 5.7 % |
| Return on invested capital (ROIC) 1 | 4.6% | | •••••• | 5.1% |
| Employees | 315,233 | ••••••••••• | | 316,920 |

¹ Before special items

GROUP STRUCTURE

The operating business comprises the four business segments, all of which are legally independent entities managed by the operating parent company Fresenius SE & Co. KGaA.



¹ As of June 30, 2023

OPERATING COMPANIES

| € in millions | H1/23 | H1/22 | Change | FY/22 |
|-------------------------------------|-------|-------|--------|--------|
| FRESENIUS Revenue EBIT ¹ | 3,992 | 3,743 | 7% | 7,850 |
| | 574 | 564 | 2% | 1,080 |
| FRESENIUS Revenue EBIT ¹ | 6,179 | 5,856 | 6% | 11,716 |
| | 622 | 609 | 2% | 1,185 |

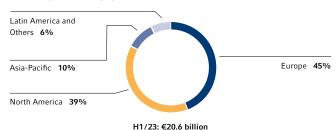
¹ Before special items

INVESTMENT COMPANIES

| € in m | illions | | H1/23 | H1/22 | Change | FY/22 |
|--------|--------------|-------------------|-------|-------|--------|--------|
| 7 | FRESENIUS | Revenue | 9,529 | 9,305 | 2% | 19,398 |
| ¥ | MEDICAL CARE | EBIT ¹ | 755 | 675 | 12% | 1,512 |
| * | FRESENIUS | Revenue | 1,114 | 1,075 | 4% | 2,359 |
| | VAMED | EBIT ¹ | -47 | 19 | | 20 |

¹ Before special items

REVENUE BY REGION



► Fresenius Kabi specializes in products for the therapy and care of critically and chronically ill patients. The portfolio includes biopharmaceuticals, clinical nutrition, MedTech products, intravenously administered generic drugs (generic IV drugs), and IV fluids.

- Fresenius Helios is Europe's leading private health care provider. The company comprises Helios Germany, Helios Spain and Helios Fertility. Helios Germany operates 87 hospitals, around 240 outpatient centers, 27 occupational health centers and 6 prevention centers. Helios Spain operates 50 hospitals, around 100 outpatient centers and around 300 occupational risk prevention centers. In addition, the company is active in Latin America with 8 hospitals and as a provider of medical diagnostics. Helios Fertility offers a wide spectrum of state-of-the-art services in the field of fertility treatments.
- Fresenius Medical Care is the world's largest provider of products and services for individuals with renal diseases. As of June 30, 2023, Fresenius Medical Care was treating approximately 344,000 patients in 4,050 dialysis clinics. Dialyzers and dialysis machines are among the most important product lines. In addition, Fresenius Medical Care offers dialysis-related services.
- Fresenius Vamed manages projects and provides services for hospitals and other health care facilities worldwide and is a leading post-acute care provider in Central Europe. The portfolio ranges along the entire value chain: from project development, planning, and turnkey construction, via maintenance and technical management to total operational management..

REVENUE BY BUSINESS SEGMENT



² Net income attributable to shareholders of Fresenius SE & Co. KGaA

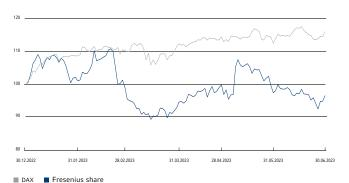
³ Including noncontrolling interests

⁴ At LTM average exchange rates for both net debt and EBITDA; pro forma closed acquisitions/divestitures

⁵ Investments in property, plant and equipment, and intangible assets, acquisitions

F FRESENIUS | Factsheet H1/23

RELATIVE SHARE PRICE PERFORMANCE FRESENIUS SHARE VS. DAX



DEVELOPMENT OF DIVIDENDS IN €



GROUP OUTLOOK 2023

| | FY/22 Base | Targets 2023 |
|---|-----------------|--|
| Revenue, growth (organic) excl. FMC | €21,532 million | Mid single-digit %-growth |
| EBIT growth ¹ (cc) excl. FMC | €2,187 milion | Broadly flat to mid-single-digit %-decline |

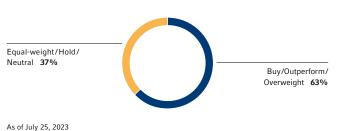
¹ Before special items

For the outlook of the business segments please see the Investor News of August 2, 2023.

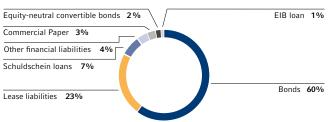
FRESENIUS SHARE/ADR

| Share |
|---------------|
| 578 560 |
| DE0005785604 |
| FRE |
| 35804M105 |
| FSNUY |
| 563,237,277 |
| €14.3 billion |
| |

ANALYST RECOMMENDATIONS



FINANCING MIX OF THE FRESENIUS GROUP



June 30, 2023: ~€28.2 billion

FINANCIAL CALENDAR

Report on 1st-3rd quarter 2023

Please note that these dates could be subject to modifications. www.fresenius.com/events-and-roadshows

Dates

November 2, 2023

CONTACT



Fresenius SE & Co. KGaA


Else-Kröner-Straße 1, 61352 Bad Homburg v. d. H. E-mail: ir-fre@fresenius.com Internet: www.fresenius.de

Markus Georgi

Senior Vice President Investor Relations

Telephone: +49 (0) 61 72 / 608-24 85 Telefax: +49 (0) 61 72/6 08-24 88

Follow us on Social Media:



twitter.com/Fresenius_IR

For more information please see the imprint on our corporate website.