

Factsheet H1/21



COMPANY PROFILE

Fresenius is a global health care group providing products and services for dialysis, hospitals and outpatient medical care. In addition, Fresenius focuses on hospital operations. We also manage projects and provide services for hospitals and other health care facilities. More than 310,000 employees have dedicated themselves to the service of health in over 100 countries worldwide.

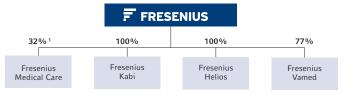
FRESENIUS GROUP IN FIGURES

€ in millions	H1/21	H1/20	Change	FY/20
Sales and Earnings				
Sales	18,230	18,055	1%	36,277
EBIT ¹	2,039	2,248	-9%	4,612
Net income 1,2	910	875	4%	1,796
Earnings per ord. share in € ^{1,2}	1.63	1.57	4%	3.22
Balance sheet and cash flow				
Total assets	69,655		5%	66,646
Non-current assets	52,754		4%	50,874
Equity ³	27,131		4%	26,023
Equity ratio ³	39.0%		-	39.0 %
Net debt/EBITDA 1,4	3.60			3.44
Investments ⁵	1,533	1,530	0%	3,300
Operating cash flow	2,103	3,960	-47%	6,549
Operating cash flow in % of sales	11.5%	21.9%		18.1%
Profitability				
EBIT margin ¹	11.2%	12.5%		12.7%
Return on equity after taxes (ROE) 1,2	10.3%	10.5%		10.6%
Return on operating assets (ROOA) ¹	6.7%	7.4%		7.3%
Return on invested capital (ROIC) ¹	6.1%	6.6%		6.5%
Employees	312,734		•••••••••••••••••••••••••••••••••••••••	311,269

- 2 Net income attributable to shareholders of Fresenius SE & Co. KGaA
- Including noncontrolling interests
 LTM average exchange rates for both net debt and EBITDA;
- pro forma closed acquisitions/divestitures
- ⁵ Investments in property, plant and equipment, and intangible assets, acquisitions

GROUP STRUCTURE

The operating business comprises the four business segments Fresenius Medical Care, Fresenius Kabi, Fresenius Helios and Fresenius Vamed, all of which are legally independent entities managed by the operating parent company Fresenius SE & Co. KGaA.



¹ As of June 30, 2021

C 1- -- 1111---

BUSINESS SEGMENTS

€ in millions	H1/21	H1/20	Change	FY/20
FRESENIUS Sales MEDICAL CARE EBIT ¹	8,530	9,045	-6%	17,859
	898	1,211	-26%	2,304
FRESENIUS Sales EBIT ²	3,516	3,467	1%	6,976
	574	581	-1%	1,095
FRESENIUS Sales HELIOS EBIT	5,387	4,781	13%	9,818
	566	472	20%	1,025
FRESENIUS Sales VAMED EBIT	1,033	974	6%	2,068
	12	1		29

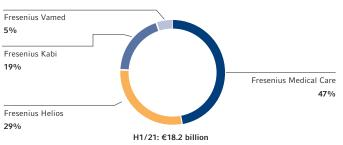
Reported

- Fresenius Medical Care is the world's largest provider of products and services for individuals with renal diseases. As of June 30, 2021 Fresenius Medical Care was treating 345,646 patients in 4,125 dialysis clinics. Along with its core business, the Renal Care Continuum, the company focuses on expanding in complementary areas and in the field of critical care.
- Fresenius Kabi offers intravenously administered generic drugs, clinical nutrition and infusion therapies for seriously and chronically ill patients. The company is also a leading supplier of medical devices and transfusion technology products. In the biosimilars business, Fresenius Kabi develops products with a focus on oncology and autoimmune diseases.
- Fresenius Helios is Europe's leading private hospital operator and is active as a provider of reproduction medicine worldwide. Helios Germany operates 89 acute care hospitals, ~130 outpatient clinics and 6 prevention centers. Quirónsalud operates 53 hospitals, including 6 in Latin America, 74 outpatient centers and ~300 occupational risk prevention centers
- Fresenius Vamed manages projects and provides services for hospitals and other health care facilities worldwide and is a leading post-acute care provider in Central Europe. The portfolio ranges along the entire value chain: from project development, planning, and turnkey construction, via maintenance and technical management to total operational management.

SALES BY REGION



SALES BY BUSINESS SEGMENT



FRESENIUS SHARE/ADR

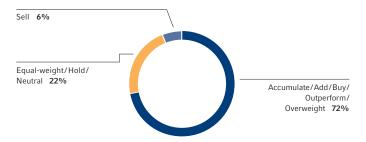
	Share
Securities code no.	578 560
ISIN	DE0005785604
Ticker symbol	FRE
ADR CUSIP	35804M105
ADR Ticker symbol	FSNUY
Number of shares (June 30, 2021)	558,040,523
Market capitalization (June 30, 2021)	€24.6 billion

RELATIVE SHARE PRICE PERFORMANCE FRESENIUS SHARE VS. DAX

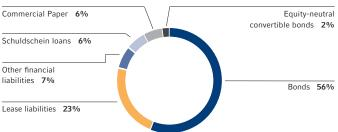


■ DAX ■ Fresenius share

ANALYST RECOMMENDATIONS



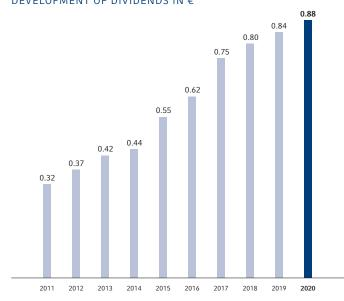
FINANCING MIX OF THE FRESENIUS GROUP



June 30, 2021: €27,289 million

DEVELOPMENT OF DIVIDENDS IN €

As of June 30, 2021



GROUP OUTLOOK 2021

	FY/20 Base ¹	Targets 2021 ²
Sales, growth (cc)	€36,277 million	Low-to-mid single-digit percentage growth
Net income ³ , growth (cc)	€1,796 milion	Low single-digit percentage growth

- ¹ Before special items, including COVID-19 effects ² Before special items, including estimated COVID-19 effects
- 3 Net income attributable to shareholders of Fresenius SE & Co. KGaA

For the outlook of the business segments please see the Investor News of July 30, 2021.

FINANCIAL CALENDAR

Dates

Report on 3rd quarter 2021

November 2, 2021

Schedule updates, information on live webcasts, and other events at www.fresenius.com/events-and-roadshows

This release contains forward-looking statements that are subject to various risks and uncertainties. Future results could differ materially from those described in these forward-looking statements due to certain factors, e.g. changes in business, economic and competitive conditions, regulatory reforms, results of clinical trials, foreign exchange rate fluctuations, uncertainties in litigation or investigative proceedings, and the availability of financing. Fresenius does not undertake any responsibility to update the forward-looking statements in this release.

Fresenius SE & Co. KGaA Registered Office: Bad Homburg, Germany Commercial Register: Amtsgericht Bad Homburg, HRB 11852 Chairman of the Supervisory Board: Wolfgang Kirsch

General Partner: Fresenius Management SE

Registered Office: Bad Homburg, Germany

Commercial Register: Amtsgericht Bad Homburg, HRB 11673
Management Board: Stephan Sturm (Chairman), Dr. Sebastian Biedenkopf, Dr. Francesco De Meo, Rachel Empey, Rice Powell, Michael Sen, Dr. Ernst Wastler Chairman of the Supervisory Board: Wolfgang Kirsch

Follow us:

CONTACT

Fresenius SE & Co. KGaA

Else-Kröner-Straße 1, 61352 Bad Homburg v. d. H. e-mail: ir-fre@fresenius.com Internet: www.fresenius.com

Markus Georgi

Senior Vice President Telephone: +49 61 72 6 08-24 85 Investor Relations & Sustainability +49 61 72 6 08-24 88

Linked in